Secure and Efficient Implicit Certificates: Improving the Performance for Host Identity Protocol in IoT

Zhaokang Lu¹ School of Computer Science and Technology Harbin University of Science and Technology Harbin, 150080, China

Abstract-Implicit certificates own the shorter public key validation data. This property makes them appealing in resourceconstrained IoT systems where public-key authentication is performed very often, which is common in Host Identity Protocol (HIP). However, it is still a critical challenge in IoT how to guarantee the security and efficiency of implicit certificates. This article presents a forgery attack for the Privacy-aware HIP (P-HIP), and then propose a Secure and Efficient Implicit Certificate (SEIC) scheme that can improve the security of the P-HIP and the efficiency of elliptic-curve point multiplications for IoT devices. For a fix-point multiplication, the proposed approach is about 1.5 times faster than the method in SIMPL scheme. Furthermore, we improve the performance of SEIC with the butterfly key expansion process, and then construct an improved P-HIP. Experimental results show that compare to the existing schemes, the improved scheme makes a user/device have both the smallest computation cost and the smallest communication cost.

Keywords—Authentication; privacy; implicit certificates; internet of things (IoT); host identity; security

I. INTRODUCTION

Public-key authentication is a critical issue for any IoT system. Many current IoT devices rely on the Public Key Infrastructure (PKI) to achieve public-key authentication [1]. One of the differences between IoT devices and conventional devices is how their public-keys are authenticated. Traditional devices rely basically on X.509 certificates [2] whereas IoT devices use implicit certificates [3]. It is a known fact that besides the device's public key and the signature generated by a trusted Certificate Authority (CA), an X.509 certificate also contains information about the certificate subject, the supported encryption and/or digital signing algorithms and information to determine the revocation and validity status of the certificate. For instance, for the authentication and key exchange of HIP shown in Fig. 1, the certificates $cert_r$ and $cert_r$ are carried in the messages R_1 and I_2 , respectively. Digital signatures of the parties are applied for this situation. In order to verify the correctness of a message signed by the private key of the sender, a receiver first needs to validate the corresponding public-key via its certificate. When IoT devices use implicit certificates instead of explicit certificates, they will reduce the amount of information required for authenticating public keys. Hence, public-key authentication in IoT encourages the use of implicit certificates.

This work focuses on a specific yet important problem: how to attain fast public-key authentication in IoT through

Jianzhu Lu^{2*} Department of Computer Science Jinan University Guangzhou, 510630, China

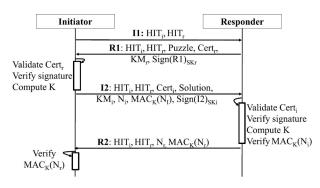


Fig. 1. HIP Handshakes for Authentication and Key Exchange.

the use of Elliptic Curve (EC) implicit certificates. Allowing one IoT device to achieve public key validation remains a challenging problem [1]. This is because certificate verification involves expensive public key operations and communication cost transmitting the authentication data. From Table I, we notice that the certificate size is much larger than the public key size, and their ratio is greater than 5. Here, the certificates are self-signed and created using the OpenSSL library [2]. Some authors [3, 4] explored how to reduce the communication overhead for public-key authentication through the use of EC implicit certificates. However, the scheme in [3] suffers from a forge attack (see Section II-B). This paper will propose a secure scheme to further improve the efficiency of public key authentication by using EC implicit certificates. That is, by designing a table-and-optimality-based technique for EC fixedpoint multiplication, we improve the computational efficiency of public key authentication. In addition, by integrating the proposed scheme with butterfly key expansion process, we also reduce the communication cost of public key authentication.

 TABLE I. X.509 CERTIFICATE SIZE VERSUS PUBLIC-KEY LENGTH

RSA			ECC				
KL	KS_1	CS	rat	KL	KS_2	CS	rat
1024	128	1237	9.66	112	28	948	33.85
2048	256	1590	6.21	160	40	981	24,52
3072	384	1935	5.03	256	64	1050	16.40
KL: Key Length(bits); KS ₁ : Modulus N size(Bytes); CS: Certificate Size(Bytes)							
KS ₂ : Uncompressed point Q(X,Y) size(Bytes); rat:CS/KS ₁ or CS/KS ₁							

Fast public-key revocation validation seems to be a dilemma on IoT devices. In PKI, public-key revocation is achieved through the certificate revocation. The unexpired

^{*} Corresponding author

certificates are revoked by using Certificate Revocation Lists (CRLs) or the Online Certificate Status Protocol (OCSP). The CRL introduces substantial communication overhead since the CRL size is proportional to the number of revoked certificates. The OCSP increases certificate revocation verification latency and the risk of leaking user privacy (such as accessing history of the device). Hence none of the above methods is desired for IoT. In order to reduce both the communication overhead and the latency, based on Nyberg's one-way accumulator, this paper designs a credential revocation mechanism which is significantly efficient in the verifier's side.

With the applications of IoT technology, security and privacy concerns have also emerged. Especially, tracking of devices' activities is a threat to their privacy. HIP is a suitable solution for IoT devices considering the security and privacy requirements of IoT systems [3]. In the HIP, an IoT device is issued a public key as host identifier and a 128-bits hash of the public key as Host Identity Tag (HIT). A mobile IoT device uses the same public key and HIT to authenticate to its peers when it moves from one network to another network. By learning the public key and HIT, an attacker can track the mobile IoT device. This paper improves the security of P-HIP in [3] such that devices can avoid tracking by changing the short-lived implicit certificates.

In general, the different implementations of public-key authentication in IoT should at least fulfill the following requirements: (1)Security: The CA can not be compromised or coerced to assign a public key to a malicious attacker. (2)Accuracy: A device should accurately determine a certificate revocation status. (3)User privacy: The protocol should not leak the identities of the accessing devices. (4)Efficiency: The protocol should cost small memory, computation, and network resource on IoT devices. (5)Compatibility: The protocol is required to be compatible with current certificate standards and existing certificates.

Our Contribution: In this paper, we first present a forgery attack for P-HIP scheme [3], and then propose a secure and efficient implicit certificate (SEIC) scheme to overcome its weaknesses. Specifically, the SEIC scheme runs the signature algorithm to output a signature by hashing the public key validation data, the timestamp and the CA's public key. A tableand-optimality-based technique is designed for EC fixed-point multiplication such that it's achievement is about 1.5 times faster than the method [4]. In addition, SEIC contains a credential revocation mechanism which is significantly efficient in the verifier's side. That is, the verifier achieves the revocation verification of a public key by performing one Nyberg oneway accumulator operation while keeping only one \mathbb{Z}_p symbol. Furthermore, we improve SEIC via the butterfly key expansion process, and then construct an improved P-HIP. Experimental results show that the improved P-HIP can achieve performance gains during credential issuance and mutual authentication, while preserving the user privacy.

The rest of this paper is organized as follows: Section II analyzes the security of the implicit certificate scheme in P-HIP [3] after an overview of the scheme, and then introduces related work. Section III explains the basics notations as well as the primitives of proposed scheme. Section IV introduces SEIC scheme and discusses its security and performance. Section V shows that SEIC can be improved via the butterfly key

user	CA	user	
	$20.D_{d_{ca}}(E_{Q_{ca}}(R_u))$	$31.\alpha_u = r_u * Q_{ca}$	
$11.r_{u} \in [n-1]$	21. $k_u \in [n-1]$	$32.D_{\alpha_u}(E_{\alpha_u}[s_u,\delta_u])$	
$12.R_u = r_u * G$	22. $\delta_u = k_u * G$	33. Verify $Mac_{\alpha_u}[s_u \delta_u$	
$12.n_u = n_u = 0$	$23.s_u = k_u + d_{ca}$	$34.d_u = r_u + s_u \mod t$	
$E_{Q_{ca}}(R)$	$\stackrel{u)}{\rightarrow} 24. \alpha_u = d_{ca} * R_u$	$35.Q_u = d_u * G$	
		$36.V_u = \delta_u + R_u$	
	$E_{\alpha_{u}}[s_{w}\delta_{u}], Mac_{\alpha_{u}}[s_{u} \delta_{u}]$	$\begin{array}{c} 37. Q_u = {}^{?} V_u + Q_{ca} \end{array}$	
		38. Store s_u, V_u, d_u, Q_u	
		39.destroy r_u , R_u , δ_u	

Fig. 2. The Implicit Certificate Scheme in P-HIP [3].

expansion process, and then an improved P-HIP is constructed. Section VI formally analyzes the privacy of the improved P-HIP and the corresponding performance gains is shown in Section VII. Finally, Section VIII concludes the discussion.

II. ANALYSIS OF THE IMPLICIT CERTIFICATE SCHEME IN P-HIP AND RELATED WORK

A. The Implicit Certificate Scheme in P-HIP

Consider an additive cyclic group \mathcal{G} generated by a point G on the elliptic curve $y^2 = x^3 + ax + b$ over a finite field \mathbb{F}_q , where q is a large prime and $4a^3 + 27b^2 \neq 0 \pmod{q}$, and n is the order of generator G. We assume that Q_{ca} and $Q_{\overline{ca}}$ in \mathcal{G} are the public keys of CA and \overline{CA} , respectively.

As shown in Fig. 2, an implicit certificate scheme was proposed recently to design a P-HIP [3]. We review the scheme as follows. The basic goal of the scheme was to bind a public key Q_u to its owner u via the public-key authentication data V_u . To compute the private key construction data s_u , the scheme is different from the conventional ECQV implicit certificate schemes. That is, the CA does not issue a certificate $(cert_u)$ to the user. The scheme computed s_u as $s_u = k_u + d_{ca}(modn)$, which did not multiply $h_u=Hash(cert_u)$ with k_u or d_{ca} to compute s_u (see the steps 23 of Fig. 2). Then, s_u and δ_u were encrypted and then sent to the user. Upon receiving a new ECQV-based credential s_u and δ_u , the user computed a unique public key $Q_u=d_u * G$ and HIT $HIT_u=Hash(Q_u)$ for a network that it would join without communicating with the CA.

A user device provided its ECQV public key Q_u and the public-key authentication parameter V_u to a verifier device. The verifier computed a public key Q'_u as $Q'_u=V_u + Q_{ca}$. If $Q'_u=Q_u$, then the verifier ensured that the public key was genuine and issued by the CA.

B. Security Weaknesses of the Implicit Certificate Scheme in P-HIP

We have observed weaknesses of the implicit certificate scheme in P-HIP [3]. First, the scheme suffered from a forgery attack. This is because a malicious user holding the implicit certificate issued by a CA is able to forge an implicit certificate issued by another CA, precluding the use of any digital signature scheme. In the case, as shown in Fig. 2, the CA whose public key is Q_{ca} had issued an implicit certificate (V_u, d_u, Q_u) to u. Assume that an adversary either is u

himself or colluding with him. Let \overline{CA} be compromised by the adversary who knows its public key $Q_{\overline{CA}} = (\overline{x}, \overline{y})$. The adversary disguising as \overline{CA} can mount a forge attack such that a forged $(\overline{V}_u, d_u, Q_u)$ passes in the public key verification. Here, $\overline{V}_u = V_u + Q_{ca} + (-Q_{\overline{ca}})$, and $-Q_{\overline{ca}} = (\overline{x}, -\overline{y} \mod n)$. This is because in the scheme [3], \overline{CA} had issued the public key Q_u to u if and only if its implicit certificate satisfied the equation $Q_u = \overline{V}_u + Q_{\overline{ca}}$. It is easy to see that the equation holds under the condition that $Q_u = V_u + Q_{\underline{ca}}$. This means that the forged implicit certificate under the \overline{CA} is valid to u. Therefore, the implicit certificate scheme in P-HIP [3] is insecure.

In addition, we deplore implicit certificate schemes in [3, 4] lack of a revocation mechanism. Thus, there is a risk that a malicious attacker might try to use the relevant credential that it is no longer valid while the credential itself has not expired. Instead of CRLs and OCSP, we propose a certificate revocation mechanism that uses only one Z_p -symbol as the authentication information to achieve the revocation validation of implicit certificates.

C. Related Work

Public-key authentication is emerged as a popular tool in IoT applications. In PKI, the CA issues and manages public keys of users by using digital certificates. In the traditional explicit certification model, a user's digital certificate $cert_u$ = $(meta, Q_u, sig_u)$ is issued by a trusted CA. The signature sig_u on $cert_u$ implies that the owner of $cert_u$ knows the private key d_u of public key Q_u . In the implicit certification model, the key pair (d_u, Q_u) is computed by the user u in collaboration with the CA. Implicit certificates were introduced in the work of Günther [5] and Girault [6]. Brown et al. [7] defined a general notion of security for implicit certificates, and proved that optimal mail certificates were secure under this definition. However, it has various drawbacks in terms of security and efficiency. In 2013, Campagna [8] presented an implicit certification solution in the Elliptic Curve Qu-Vanstone (ECQV) protocol. Unfortunately, this approach suffered from certificate misbinding attacks. Recently, Barreto et al. [4] proposed an improvement for its security weaknesses and computational efficiency.

The authenticated key establishment between two IoT devices was achieved via HIP [9]. Fig. 1 shows that the host identifiers (public keys and HITs) were validated by the HIP peers exchanging X.509 certificates. However, the size of the certificate is much larger than both that of its public key (see Table I) and the maximum transmission unit of the IEEE 802.15.4 link [10] in IoT networks. Recently, Hossain and Hasan [3] proposed P-HIP in which the ECQV implicit certification scheme was able to reduce the public-key authentication data for mutual authentication while protecting the user privacy. In this work, we shows that the ECOV implicit certificate in P-HIP suffered from a forgery attack, that is, a malicious user holding the implicit certificate issued by a CA was able to forge an implicit certificate issued by another CA. Then, a new scheme SEIC is proposed to resist the forge attacks.

III. PRELIMINARIES

In this section, we introduce some notations and Nyberg's one-way accumulator needed later.

A. Notations

We shall use the following notations throughout the paper. A set with integers $1, 2, \dots, n-1$, is written either \mathbb{Z}_n^* or simply [n-1]. We denote by |x| the length of the binary string corresponding to x, and $\lceil x \rceil$ the least integer that is greater than or equal to the given number x. Let \mathbb{F}_q be a finite fields, \mathbb{Z}_n be a addition group, and $\mathbb{Z}_n^* = \mathbb{Z}_q \setminus \{0\}$, where q and n are two prims, $q \ge n+1$, and n is the size of a signature (see step 24 in Fig. 3 and 5). We let $H : \{0,1\}^r \times \{0,1\}^* \to \{0,1\}^r$ denote a Nyberg one-way accumulator, $Hash : \{0,1\}^* \to \mathbb{Z}_n$ and $h : \{0,1\}^* \to \{0,1\}^{rd}$ be two one-way hash functions, where h is used to construct the required H. Let p is a prime number satisfying r = |p|, where $A_{\sqcup} \in \mathbb{Z}_p$ (see Section IV-B2)).

B. Nyberg's One-Way Accumulator

Here, the concept of the Nyberg One-Way Accumulator (NOWA) in [11] is reviewed. Let $H(\cdot, \cdot)$ denote NOWA from $\{0, 1\}^r \times \{0, 1\}^*$ to $\{0, 1\}^r$, and \odot be the bitwise operation AND. The NOWA was constructed by a one-way hash function $h: \{0, 1\}^* \to \{0, 1\}^{rd}$. Here, $N = 2^d$ is an upper-bound to the number of items to be accumulated, and r = |q| is an integer. All that was required to specify an NOWA was hashing process and AND operation.

Let $h_1, h_2, \dots, h_n, n \leq N$ be the items to be accumulated, and $h(h_i) = y_i$, $i = 1, \dots, m$ be their hash values. Each hash value is a string of length rd bits. The heart of NOWA was the hashing process. The hashing process applied a hash function hto the input to produce a r-bit output. The hashing process was composed of the following operations: (1)Hashing operation: Hash accumulated item h_i of the input and output a rd bits binary string $v_i = h(h_i)$. (2)Transfer α : NOWA did a transfer operation on the binary string v_i which was divided into rblocks, $(v_{i,1}, \cdots, v_{i,r})$, of length d. The transfer of a block from a d-bit input to a bit output was performed as follows: If $v_{i,j}$ was a string of zero bits, it was replaced by 0; otherwise, $v_{i,j}$ was replaced by 1. That is, $\alpha(v_i) = (b_{i,1}, \cdots, b_{i,r})$, where $b_{i,j} \in \{0,1\}, j=1,\cdots,r$. In this way, we can transfer an accumulated item h_i to a bit string, $b_i = \alpha(h(h_i)) \in \{0, 1\}^r$, which can be considered as a value of r independent binary random variable if h is an ideal hash function.

In practice, the NOWA is effectively implemented by using the generic symmetry-based hash function and simple bit-wise operations. The NOWA on an accumulated item $h_i \in S$ with an accumulated key $k \in \{0,1\}^r$ was able to be implemented using the AND operation described as $H(k, h_i) = k \odot \alpha(v_i) =$ $k \odot \alpha(h(h_i))$. And it also could be represented as $A = H(k, h_i)$ $= k \odot \alpha(v_i) = k \odot \alpha(h(h_i))$ ($i \in [n]$) if S was a set of accumulated items $S = \{s_1, s_2, \cdots, s_n\}$. $H(\cdot, \cdot)$ has the following properties: (1) Quasi-commutativity: $H(H(k, h_1), h_2) = H(H$ $(k, h_2), h_1$). (2) Absorbency: $H(H(k, h_i), h_i) = k \odot \alpha(h(h_i))$ $= H(k, h_i)$. (3) An item h_i within the accumulated value Acan be verified by $H(A, h_i) = A \odot \alpha(h(h_i)) = A$.

user	CA	user
$11.r_u \in [n-1]$	20. $D_{d_{ca}}(E_{Q_{ca}}(R_u))$	$31.\alpha_u = r_u * Q_{ca}$
$12.R_u = r_u * G$	21. $k_u \in [n-1]$, read t_u	$32.D_{\alpha_u}(E_{\alpha_u}[s_u,V_u,t_u])$
	22. $\delta_u = k_u * G$	33. Verify $Mac_{\alpha_u}[s_u V_u t_u]$
	$23.V_u = R_u + \delta_u$	$34.d_u = r_u + s_u \bmod n$
<i>E</i>	$Q_{ca}(R_u)$ 24. $h_u = \text{Hash}(V_u, t_u, Q_{ca})$	$35. Q_u = d_u * G$
	$25. s_u = k_u + h_u \cdot d_{ca} \mod n$	$36. \boldsymbol{h}_u = Hash(\boldsymbol{V}_u, \boldsymbol{t}_u, \boldsymbol{Q}_{ca})$
	26. $\alpha_u = d_{ca} * R_u$	$37. \boldsymbol{Q_u} = \boldsymbol{V_u} + \boldsymbol{h_u} \ast \boldsymbol{Q_{ca}}$
	$E_{a_{i}}[s_{u}V_{u},t_{u}],Mac_{a_{i}}[s_{u} V_{u} t$	$38.$ Store V_u, t_u, d_u, Q_u
		$\stackrel{u_1}{\rightarrow}$ 39.destroy r_u, R_u, s_u

Fig. 3. The Proposed Secure and Efficient Implicit Certificate (SEIC) Scheme.

IV. THE PROPOSED SCHEME

In the section, we propose a secure and efficient implicit certificate (SEIC) scheme to overcome the P-HIP's weaknesses in Section II-A. In order to make the signature s_u prevent the forgery attack, the SEIC scheme constructs a secure digital signature algorithm by hashing the public key validation data V_u , the time-stamp t_u and the CA's public key Q_{ca} . The scheme also presents a table-and-optimality-based technique that makes the fixed-point multiplication in [4] more computationally efficient. Then, a certificate revocation mechanism is proposed. Finally, a formal proof for the security of SEIC is provided.

A. Proposed SEIC

The user sends a request R_u to the CA via a secure way (i.e., public key encryption), by choosing a random integer $r_u \in [n-1]$ and then calculating $R_u = r_u * G$. Upon receiving the request, the CA obtains R_u . Then, by picking a random integer $k_u \in [n-1]$ and computing $V_u = R_u + k_u * G$ and $s_u = k_u + h_u \times d_{ca} \mod n$, the CA issues a public key construction data s_u and a unique public-key authentication data V_u to the user, where $h_u = Hash(V_u, t_u, Q_{ca})$, t_u is the current time-stamp of the CA. Before sending (s_u, V_u, t_u) to the user, the CA uses the shared session key, $\alpha_u = d_{ca} * R_u$, to encrypt them and compute their Message Authentication Code (MAC). Upon receiving the messages from CA, the user computes α_u to decrypt $E_{\alpha_u}[s_u, V_u, t_u]$, and verifies $MAC_{\alpha_u}[s_u||V_u||t_u]$. Then, the user generates a private key d_u = $r_u + s_u \mod n$ and public key $Q_u = d_u * G$. The user validates the result using the equality $Q_u = V_u + Hash(V_u, t_u, Q_{ca}) * Q_{ca}$. The details of the proposed implicit certificate protocol are shown in Fig. 3.

The proposed SEIC can prevent the forged attacks in Section II-A. Since $Hash(\cdot)$ is one-way and collision-resistant, it is hard to compute a pre-image of a given value. That is, given a randomly chosen $h_u = Hash(V_u, t_u, Q_{ca})$, it is computationally infeasible to find a tuple $(\overline{V}_u, t_u, Q_{ca})$, it is computationally infeasible to find a tuple $(\overline{V}_u, t_u, Q_{ca})$ such that $Hash(\overline{V}_u, t_u, Q_{\overline{ca}}) = h_u$. Thus, based on (V_u, t_u, Q_{ca}) , it is hard to forge an \overline{V}_u satisfying $Q_u = \overline{V}_u + h_u * Q_{\overline{ca}}$. In other word, in the proposed SEIC, it is computationally infeasible for a malicious user holding the implicit certificate issued by the CA to forge an implicit certificate issued by another CA.

B. Performance Considerations

Assume that all the users know the system parameter $pas=\{\mathcal{G}, G, n, Hash(\cdot)\}$. The proposed SEIC can be very efficient since it allows a certain amount of precomputation.

1) Precomputation for $h_u * Q_{ca}$: Assume that b_m (bits) is the memory size used to the precomputation for $h_u * Q_{ca}$. Notice that the binary length of the output of Hash is |n|, and the elliptic curve is on the finite field \mathbb{F}_q . We observe that the computational efficiency of $\hat{h} * Q_{ca}$ is significantly improved when \hat{h} is restricted to a sufficiently small range. Note that the CA's public key Q_{ca} is commonly a fixed point for each user. Therefore, $h_u * Q_{ca}$ is amenable to optimization methods typical of fixed-point EC multiplications [4]. For a larger integer $h_u \in \{0, 1\}^{|n|}$, we select a suitable base B and obtain its expansion (1) on the base B, so that each term $(c_l \cdot B^l) * Q_{ca}$ can be calculated efficiently.

$$h_u = c_\kappa \cdot B^\kappa + c_{\kappa-1} \cdot B^{\kappa-1} + \dots + c_1 \cdot B + c_0.$$
(1)

Here, $0 \le c_l < B$, $l = 0, 1, \dots, \kappa$, and $\kappa = \lceil |n|/(log_2B)) \rceil$ is the number of substrings of length log_2B in h_u .

Given b_m , q and n, we design a table-and-optimality-based technique: how to choose an optimal base B such that the operation $h * Q_{ca}$ is accelerated. The specific operations are as follows:

- (1) Define allowed values $AV = \{B = 2^{\theta} : 2|q| \lceil |n|/\theta \rceil 2^{\theta} < b_M\}$. This is because that there are $\kappa \cdot B$ intermediate results $(c_l \cdot B^l) * Q_{ca}$ to be stored, and $x, y \in \mathbb{F}_q$ for a point $Q_{ca} = (x, y)$.
- (2) It is recommended to select the largest $B = 2^{\theta}$ in AV. We notice that $\kappa = \lceil |n|/\theta \rceil$ decreases as $B = 2^{\theta}$ increases.
- (3) By pre-computing $\hat{T}[l][c_l] = (c_l \cdot B^l) * Q_{ca}$ $(0 \le c_l < B, 0 \le l < \kappa)$ and then storing them in the memory of the device, the $h_u * Q_{ca}$ operation can be implemented via table look-ups as follows:

$$\begin{aligned} h_u * Q_{ca} \\ &= (c_{\kappa-1} \cdot B^{\kappa-1} + \dots + c_1 \cdot B + c_0) * Q_{ca} \\ &= (c_{\kappa-1} \cdot B^{\kappa-1}) * Q_{ca} + \dots + (c_1 \cdot B^1) * Q_{ca} + c_0 * Q_{ca} \\ &= \hat{T}[\kappa - 1][c_{\kappa-1}] + \dots + \hat{T}[1][c_1] + \hat{T}[0][c_0]. \end{aligned}$$

This means that $h_u * Q_{ca}$ operation can be attained through $(\kappa - 1)$ point additions.

For example, assuming that |n|=256, |q|=512, and $b_m=512$ KBs=4194304 bits (IoT devices have a few megabytes of memory (8–32 KB of RAM and 48–512 KB of ROM), e.g., eZ1-Mote [12] has 32 KB of RAM and 512 KB of ROM). In the case, the allowed values is $AV = \{8, 16, 32, 64\}$. We choose B=64, and then $\kappa = \lceil 256/(log_2 64) \rceil = 43$. Ignoring the (usually small) cost of table look-ups, this approach would take only 42 point additions. The size of the memory block storing the intermediate results is $43 \times 64 \times (512 + 512)$ bits =344 KBs.

In comparison, the method in SIMPL [4] using B=16 would require 63 point additions and 128 KBs memory. Thus,

the table-and-optimality-based technique is expected to be about 1.5 times faster than the method [4].

2) Implicit Certificate Revocation: Let $HIP^{(\sqcup)}$ be the set of revoked implicit certificates in time slot \sqcup . Based on the NOWA H, the revocation manager (RM) compute a NOWA value in \mathbb{Z}_p by accumulating the hash values of implicit certificates in $HIP^{(\sqcup)}$. Then, the RM distributes the value in \mathbb{Z}_p to all users in advance. Keeping just one \mathbb{Z}_p -symbol for the revocation verification reduces the storage and communication costs of each user. Specifically, when a user u requests to revoke her/his implicit certificate, the RM can revoke the implicit certificate as follows.

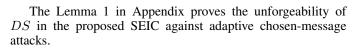
- (1) The user u sends the implicit certificate (V_u, t_u, d_u, Q_u) and the CA's ID to the RM. The RM first determines the implicit certificate to be unexpired and correct by using the steps 36-37 in Fig. 3.
- (2) The RM revokes the unexpired and correct implicit certificate by updating the previous A_{\sqcup} with the new $A_{\sqcup'}$ for the time epoch \sqcup' , where $A_{\sqcup'} = H(A_{\sqcup}, \operatorname{HIT}_u)$, and $\operatorname{HIT}_u = Hash(Q_u)$. The RM then sends the value $A_{\sqcup'}$ to all users via the block chain or a tamper-proof electronic bulletin board.
- (3) Each verifier downloads timely the new $A_{\sqcup'}$. The verifier then checks if $H(A_{\sqcup'}, \operatorname{HIT}_u) \neq A_{\sqcup'}$ for the valid public key Q_u , where $\operatorname{HIT}_u = Hash(Q_u)$. If the inequality holds, (V_u, t_u, Q_u) is valid; otherwise, it has been revoked.

C. Security Analysis

Under the assumption that the elliptic curve discrete logarithm problem (ECDLP) is hard on \mathcal{G} , we provide the security proof of SEIC as follows.

As shown in Fig. 3, the corresponding digital signature scheme $DS=(Gen, \mathcal{K}, \mathcal{S}, \mathcal{V})$ is defined as follows:

- $pas = \{\mathcal{G}, G, n, Hash(\cdot), H\} \leftarrow Gen(1^{\kappa})$: On inputting the security parameter κ , the probabilistic algorithm *Gen* outputs an array of system parameters *pas*.
- $(d_{ca}, Q_{ca}) \leftarrow \mathcal{K}(pas)$: On inputting the system parameters pas, the probabilistic algorithm \mathcal{K} generates a pair of public and private keys (d_{ca}, Q_{ca}) for a CA.
- $(R_u, (V_u, t_u, s_u)) \leftarrow S(d_{ca}, R_u)$: On inputting a private key d_{ca} and a message $R_u \in \langle G \rangle$, the CA runs the probabilistic algorithm S to produce a signature $\sigma = (V_u, t_u, s_u)$.
- {0,1} ← V(Q_{ca}, R_u, σ): On inputting the CA's public key Q_{ca}, a message R_u and a signature σ, anyone can run the deterministic algorithm V to check whether σ is a valid signature. That is, σ is a valid signature if Q_u =V_u + Hash(V_u, t_u, Q_{ca}) * Q_{ca}, where Q_u = R_u + s_u * G.



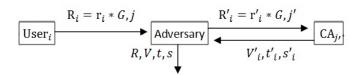


Fig. 4. Security Model for Implicit Certificate Adapted from [[7]].

Assume a scenario with n_{usr} legitimate users, denoted usr_i for $1 \leq i \leq n_{usr}$, and with n_{ca} CAs, denoted CA_j for $1 \leq j \leq n_{ca}$. Let $(R_i = r_i * G, j)$ denote usr_i 's implicit certificate request for CA_j , and let (V_i, t_i, s_i) be the response sent by that CA. Also, let Q_i and d_i denote, respectively, the public and the private keys reconstructed by usr_i from CA_j 's response, using that CA's public key Q_j . There are no restrictions on the number of credential requests that can be sent by usr_i to CA_j .

Definition 1. A (τ', ϵ) -adversary \mathcal{A} (of an implicit certificate scheme) is a probabilistic Turing machine that runs in time at most τ , interacting with legitimate users and CAs by performing each of the following operations any number of times:

- (1) receive a request $(R_i = r_i * G, j)$ from usr_i for an implicit certificate from CA_j ; and
- (2) send a request $(R_{i'} = r_{i'} * G, j')$ to $CA_{j'}$, and receive response $(s_{i'}, V_{i'}, mac_{i'})$ from $CA_{j'}$.

With probability at least ϵ , A outputs a triple (r, V, t, s)such that d=r+s is the private key associated with the public key Q reconstructed from V and some Q_z (that is, $d * G = V + Hash(V, t, Q_z) * Q_z$) such that either

- (1) [Forgery attack against CA_z]: (V, t, s) was never part of a response of CA_z for the request (r * G, z); or
- (2) [Key compromise against usr_i]: (V, t, s) was included in a response of CA_j to some request (r * G, j)originally from usr_i , where $j \neq z$.

A (τ', ϵ) -adversary is considered successful if ϵ is nonnegligible for a polynomial time τ' .

In summary, as shown in Fig. 4, this model covers a scenario where the adversary \mathcal{A} acts as proxy for requests from users and responses from CAs. Hence, \mathcal{A} can: simply relay the request to the correct CA; modify the value of $R_i = r_i * G$ in the request; modify the user identifier *i* in the request, thus affecting the value of V in the credential; and/or forward the request to a different CA.

Under the security model of Definition 1(see Fig. 4) and the random oracle model, Theorem 3 in Appendix proves the security of the proposed SEIC.

V. APPLICATION TO HIP IN IOT

Public key validation can ensure the authenticity of an HIT in HIP. HIP is based on the Diffie-Hellman key exchange, using public key identifiers from a new host identity name-space for mutual peer authentication. The device uses a 128-bits hash of the public key as HIT.

An important challenge in HIP environments is to build a privacy-preserving HIP where authorized devices cannot be tracked, either by eavesdroppers or by the system itself [3]. One common approach for this issue is to provide a IoT device with multiple short-lived public keys. Then, IoT devices can avoid tracking by changing the public keys employed to sign its messages while it move from one network to another one. Hence, messages broadcast from different locations and using distinct public keys cannot be easily linked to any given IoT device. However, the total number of public keys valid simultaneously should be limited [4]. Among the existing solutions, the Secure Credential Management System (SCMS)[13] is one of the most relevant. The approach in SCMS combines privacy and scalability in the so-called butterfly key expansion process. Essentially, this process can issue multiple implicit certificates with a single request from a user. Furthermore, in the proposed SEIC, it reduces the amount of data exchanged and also the number of operations performed by the user.

In this section, we improve SEIC via the butterfly key expansion process, and then construct an improved P-HIP, We also formally analyze the privacy of the improved P-HIP.

A. Performance Improvement for SEIC

The implicit certificate issuance and revocation in the improved SEIC involves mainly four entities: User, Registration Authority (RA), CA and RM. Assume that there is no CA-RA collusion. They are respectively responsible for the following operations:

- User: the entity that requests credentials from a registration authority (RA). For better efficiency, each request leads to the provisioning of a batch containing β implicit certificates.
- RA: the entity that creates β implicit certificate requests to the CA from a single request of a user (called butterfly key expansion process). Those requests are individually forwarded to the CA, in such a manner that requests associated to different users are shuffled together.
- Credential Authority (CA): responsible for issuing credentials upon the requests by the RA. The credentials are then individually signed and encrypted by the CA before being sent back to the RA, from which they are delivered to the requesting user.
- Revocation Manager (RM): the entity that identifies the implicit certificates of users/devices and, whenever necessary, revokes them by accumulating their hash values to generate a value A_⊥ in Z_p (see Section IV-B2). Then, the RM distributes timely A_⊥ to all users in advance.

In the improved P-HIP, Fig. 5 presents the message exchange in the implicit certificate issuance phase, where the revocation operations are the same as that of the SEIC in Section IV-B2). All communications are made via secure ways, using standard protocols (e.g., Transport Layer Security-TLS) or public key encryption. The user first sends (R_u, f) to the RA. In response to the request of the user, the RA expands the point R_u into β points $\hat{R}_u^{(l)} = R_u + f(l) * G$. Note that f

user	/RA	CA	user
User:		21. $k_{u}^{(l)} \in [n-1]$, read $t_{u}^{(l)}$	$31.\alpha_{u}^{(l)} = (r_{u} + f(l)) * Q_{ca}$
$11.r_u \in [r]$	- 1]	$21.k_u \in [n-1], \text{read} t_u$ $22.\delta_u^{(l)} = k_u^{(l)} * G$	
$12.R_{y} = r$. * G	u u	$32.D_{\alpha_{u}^{(l)}}(E_{\alpha_{u}^{(l)}}(s_{u}^{(l)},V_{u}^{(l)},t_{u}^{(l)}))$
1	u	$23.V_{u}^{(l)} = \hat{R}_{u}^{(l)} + \delta_{u}^{(l)} $	33.Verify $Mac_{a^{(l)}}(s_u^{(l)} V_u^{(l)} t_u^{(l)})$
RA:		$24. \boldsymbol{h}_{u}^{(l)} = \mathrm{Hash}(\boldsymbol{V}_{u}^{(l)}, \boldsymbol{t}_{u}^{(l)}, \boldsymbol{Q}_{ca})$	
		$25.s_u^{(l)} = k_u^{(l)} + h_u^{(l)} \cdot d_{ca} \mod n$	$34.d_u^{(l)} = r_u + f(l) + s_u^{(l)} \mod r$
	$\widehat{R}_{u}^{(l)}$	26. $\alpha_{u}^{(l)} = d_{ca} * \hat{R}_{u}^{(l)}$	$35. Q_u^{(l)} = d_u^{(l)} * G$
			$36. \boldsymbol{h}_{u}^{(l)} = \mathrm{Hash}(\boldsymbol{V}_{u}^{(l)}, \boldsymbol{t}_{u}^{(l)}, \boldsymbol{Q}_{ca})$
$13.\widehat{R}_u^{(l)} = R$		$E_{\alpha_{u}^{(l)}}(s_{u}^{(l)}, V_{u}^{(l)}, t_{u}^{(l)}), Mac_{\alpha_{u}^{(l)}}(s_{u}^{(l)} V_{u}^{(l)} t_{u}^{(l)})$	37. $Q_u^{(l)} = {}^{?} V_u^{(l)} + h_u^{(l)} * Q_{ca}$
$(1 \le l \le \beta)$	≦β)	$\xrightarrow{a_u^{(l)(S_u,v_u,v_u,v_u),v_u}a_u^{(l)(S_u, v_u v_u)}}$	38. $HIT_{u}^{(l)} = Hash(Q_{u}^{(l)})$
			38.Store $V_{u}^{(l)}, t_{u}^{(l)}, d_{u}^{(l)}, Q_{u}^{(l)}, HIT_{u}$
			39.destroy $s_u^{(l)}$, R_u , r_u , f

Fig. 5. The Implicit Certificate Issuance Phase in the Improved P-HIP.

is shared only between the user and the RA. The RA then sends each individual $\hat{R}_u^{(l)}$ to the CA, while shuffling together requests from different batches to ensure their unlinkability.

The CA, in turn, randomizes $\hat{R}_u^{(l)}$ by picking randomly an integer $k_u^{(l)}$ and adding $k_u^{(l)} * G$ to it. The randomized point is used as the butterfly public key validation data $V_u^{(l)}$. Then, according to the procedure in Sections IV-A, the CA generates the hash value for $(V_u^{(l)}, t_u^{(l)}, Q_{ca})$, and outputs its signature $s_u^{(l)}$. The resulting credential is encrypted and verified with the Diffie-Hellman-key $\alpha_u^{(l)} = d_{ca} * \hat{R}_u^{(l)}$ and sent back to the RA. The RA, unable to decrypt the CA's response \overline{pkg} , forwards it back to the requesting user, in batch.

Finally, the user computes $\alpha_u^{(l)}$ to decrypt \overline{pkg} . It then verifies that the retrieved credential is indeed valid via $Mac_{\alpha_u^{(l)}}[s_u^{(l)}||V_u^{(l)}]$ and $Q_u^{(l)} = V_u^{(l)} + h_u^{(l)}Q_{ca}^{(l)}$, aiming to ensure there is no Man-in-the-Middle attack by the RA. If the verification is successful, the obtained keys, $(V_u^{(l)}, t_u^{(l)}, d_u^{(l)}, Q_u^{(l)})$, can be used for signing messages.

B. Performance Improvement for P-HIP

1) Host Identity and Host Identity Tag: Suppose that $u \in \{i, r\}$ is an authorized user as an initiator i or a responder r. Then, β implicit certificates $\{V_u^{(l)}, t_u^{(l)}, d_u^{(l)}, Q_u^{(l)}\}$ are first obtained via the process in Section V-A, $l=1, \cdots, \beta$. For each implicit certificate $\{V_u^{(l)}, t_u^{(l)}, d_u^{(l)}, Q_u^{(l)}\}$, its host identity is the public key $Q_u^{(l)}$. The corresponding HIT can be computed by the user u as $\operatorname{HIP}_u^{(l)} = Hash(Q_u^{(l)})$. Hence, the mobile user u can use a new host identity $Q_u^{(l)}$ and its $\operatorname{HIP}_u^{(l)}$ to avoid identity tracking when she/he moves from one network to another network.

2) Host Identity Validation: Here, we present the procedure to validate host identifiers, such as public keys and HITs. Without loss of generality, assume that a prover is the user u who holds an implicit certificate $\{V_u^{(l)}, t_u^{(l)}, d_u^{(l)}, Q_u^{(l)}\}$ and $\operatorname{HIP}_u^{(l)}$. Now, the prover provides its host identity $Q_u^{(l)}$, $\operatorname{HIP}_u^{(l)}$, the public-key authentication data $(V_u^{(l)}, t_u^{(l)})$ and the CA's identity to a verifier. The verifier validates u's implicit certificate by running Algorithm 1 in Fig. 6 as $PubKeyValid(pas, Q_{ca}, A_{\sqcup}, (V_u, t_u, Q_u, HIP_u))$.

 $\{0,1\} \leftarrow PubKeyValid(pas, Q_{ca}, A_{\sqcup}, (V_u, t_u, Q_u, HIP_u))$: It takes pas, Q_{ca}, A_{\sqcup} and (V_u, t_u, Q_u, HIP_u) as the input, and outputs 1 if (Q_u, HIP_u) is authentic or 0 if either the public-key or HIT is forged. (1) t_u is unexpired. (2) Q_u is unrevoked by computing $HIT_u^{(l)} = Hash(Q_u)$ and then check if $H(A_{\sqcup}, HIT_u^{(l)}) \neq A_{\sqcup}$. (3) Q_u is correct and issued by CA if $Q_u^{(l)} = V_u^{(l)} + h_u^{(l)} * Q_{ca}$ holds. (4) If the above checks are true, it returns 1; otherwise, it return 0. Algorithm 2 : Keying material generation $\overline{null \text{ or } ((d_{pu}, Q_{pu}), V_{pu})} \leftarrow KeyMatGen(HIT_u, d_u, PuzSol):$ It takes the initiator/responder host identifier HIT_u , her/his private key d_u and puzzle/solution PuzSol as the input, and outputs null or a message $((d_{pu}, Q_{pu}), V_{pu})$ as follows: If HIT_u equals null or HIT_u is revoked or PuzSol equals null, it returns null; otherwise, it returns $((d_{pu}, Q_{pu}), V_{pu})$ by the following operations. (1) Choose a random integer $r_{pu} \in [n-1]$ and generate a random point $V_{pu} = r_{pu} * G$. (2) Compute the hash value $h_{pu} = Hash(HIT_u || PuzSol||V_{pu})$. (3) Use the private key d_u to generate V_{pu} 's validation data Q_{pu} = $d_{pu} * G$, where $d_{pu} = h_{pu} \times d_u + r_{pu} \mod n$. Algorithm 3 : Keying material validation $\overline{KeyMatValid}(HIT_u, Q_u, PuzSol, Q_{pu},$ *null* or $\{0, 1\}$ \leftarrow V_{pu}): It takes the initiator/responder host identifier HIT_u , her/his public key Q_u , puzzle/solution PuzSol, the random point V_{pu} , and the validation data Q_{pu} as the input, and outputs null or 1 if V_{pu} is authentic or 0 if the random point is forged. Specifically, if HIT_u equals null or PuzSol equals null, it returns null; otherwise, it returns $\{0, 1\}$ by the following operations.

Algorithm 1 : Public kry validation

(1) Compute the hash value h_{pu} = Hash(HIT_u|| PuzSol||V_{pu}).
 (2) Generate the point Q'_{pu} = h_{pu} * Q_u + V_{pu}.
 (3) If Q'_{pu} = Q_{pu}, it returns 1; otherwise, it returns 0.

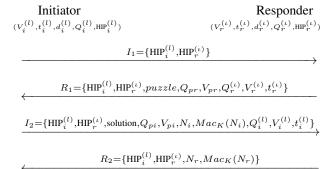
Fig. 6. The Algorithms in the Improved HIP

The correctness of the host identity $Q_u^{(l)}$ can be seen as follows. $Q_u^{(l)} = d_u^{(l)} * G = (r_u + f(l) + s_u^{(l)}) * G = (r_u + f(l) + k_u^{(l)} + h_u^{(l)} \cdot d_{ca}) * G = \hat{R}_u^{(l)} + \delta^{(l)} + (h_u^{(l)} \cdot d_{ca}) * G = V_u^{(l)} + h_u^{(l)} * Q_{ca}.$

3) Mutual Authentication: Let the CA issue $(V_i^{(l)}, t_i^{(l)}, d_i^{(l)}, Q_i^{(l)})$ and $(V_r^{(\iota)}, t_r^{(\iota)}, d_r^{(\iota)}, Q_r^{(\iota)})$ to the initiator and responder, respectively. Assume that CA's public key Q_{ca} and RM's authentication information A_{\sqcup} are correctly sent to all users in advance. The initiator and responder compute $\mathrm{HIT}_i^{(l)}$ and $\mathrm{HIT}_r^{(\iota)}$ as Section V-B1), respectively. For the improved P-HIP, the mutual authentication procedure is shown in Fig. 7.

In the improved P-HIP,the operations in the first step and the last step are the same to the common HIP. We will omit the statement of these two steps, and will describe the other intermediate steps and operations in detail.

Upon receiving the message I_1 , the responder then creates a message R_1 that contains $\operatorname{HIT}_i^{(l)}$, $\operatorname{HIT}_r^{(\iota)}$, a puzzle, its keying material (Q_{pr}, V_{pr}) , its host identity $Q_r^{(\iota)}$ and the corresponding validation data $(V_r^{(\iota)}, t_r^{(\iota)})$. The keying material is generated by the responder running the Algorithm 2 in Fig. 6 as $((d_{pr}, Q_{pr}), V_{pr}) \leftarrow KeyMaterialGen($ $HIT_r^{(\iota)}, d_r^{(\iota)}, puzzle)$.





the host identity $Q_r^{(\iota)}$ and $\operatorname{HIT}_r^{(\iota)}$ by using the Algorithm 1 in Fig. 6 to ensure that the keying material (Q_{pr}, V_{pr}) is generated by an authorized user. Next, the initiator solves the puzzle to get its solution, and then verifies the keying material (Q_{pr}, V_{pr}) in R_1 by running the Algorithm 3 in Fig. 6, this is, $\{0, 1\} \leftarrow KeyMatValid(HIT_r^{(\iota)}, Q_r^{(\iota)}, puzzle, Q_{pr}, V_{pr})$. The initiator generates the keying material by using the Algorithm 2 in Fig. 6 as $((d_{pi}, Q_{pi}), V_{pi}) \leftarrow KeyMatGen($ $HIT_i^{(l)}, d_i^{(l)}, solution)$. Finally, the initiator computes a session key $K=d_{pi} * Q_{pr}$, and sends the message I_2 to the responder. The message I_2 includes the elements as shown in Fig. 7. If one of the above checks returns false, the initiator exits.

Similar to the initiator's approaches, the responder verifies the authenticity of the host identity $Q_r^{(\iota)}$ and $\operatorname{HIT}_r^{(\iota)}$, validates the keying material (Q_{ir}, V_{ir}) in I_2 , and authenticates the initiator. Next, the responder computes the session key using d_{pr} and Q_{ir} as $K = d_{pr} * Q_{ir}$, and then validates the $MAC_K(N_i)$.

Finally, at the last step, the responder sends R_2 and the initiator validates $MAC_K(N_r)$ to ensure that a shared session key K is created successfully. After this point, the communications between them are encrypted using K.

4) User Privacy: In the improved P-HIP, a user may utilize a remaining unused implicit certificate to generate the new host identity while she/he moves to a different network or wants to update its host identity. This way provides a secure interact between different parties without compromising user privacy. Let us suppose, an adversary is provided with the implicit certificates, $\{(V_u^{(l)}, t_u^{(l)}, d_u^{(l)}, Q_u^{(l)})\}_{l=1}^{\varpi}$, of a user *u* that were used in ϖ number of networks. The goal of the adversary is to infer that the implicit certificates belong the same user. In Section VI-B, we utilize the formal privacy definition [15], to prove that the improved P-HIP gives rigorous, rather than ad-hoc or intuition-based privacy guarantees.

VI. THE SECURITY ANALYSIS OF THE IMPROVED P-HIP

After receiving the message R_1 , the initiator first validates

In this section, we analyze the security of the improved SEIC and the privacy of improved P-HIP.

A. The Security Analysis for Improved SEIC

Here, we show that the improved SEIC in Section V-A is secure. Under the attack model in Definition 1, Theorem 3 shows that there is no adversary A that is successful against the proposed SEIC. Form Lemma 1, we know that SEIC's signature scheme DS is secure against adaptive chosen-message attacks. The improved SCMS in Section is the butterfly key expansion of the proposed SEIC. The attacks in Definition 1 does not invalidate SEIC's security claims for at least three reasons[4]. The first is that in the improved SEIC, one of security assumptions is that there is no CA-RA collusion. Next, SCMS recommends using the ECDSA-signature algorithm [13], for which SEIC's signature scheme DS is a secure ECDSA-signature against the attacks in Definition 1. Finally, the latest version of SCMS already suggests the countermeasure hereby proposed [14], that is, the signer's certificate information is included in the hash computation. Therefore, the improved SEIC remains secure against the forgery in Definition 1.

B. The Formal Privacy Analysis of the Improved P-HIP

We first define the privacy model, and then formally analyze the privacy of the improved P-HIP.

1) Privacy Model: We now consider Ouafi and Phan's privacy model [15]. In this model, attacker \mathcal{A} can eavesdrop on all the channels between two users, and he/she can also perform any active or passive attacks. In this regard, \mathcal{A} needs to model the following queries in polynomial time:

Execute $(\mathcal{P}, \mathcal{U}, s)$: This query represents the passive attacks. In this context, the attacker can eavesdrop all the transmitted messages between the user \mathcal{U} and a party $\mathcal{P} \in \{CA, RA, \mathcal{V}\}$ in the *s*-th session, where the user \mathcal{V} satisfies $\mathcal{V} \neq \mathcal{U}$. Consequently, the attacker obtains all the exchanged data between \mathcal{U} and \mathcal{P} .

Send($\mathcal{U}, \mathcal{V}, m, s$): This query models the active attacks in the system. In this query, attacker \mathcal{A} has the permission to impersonate a user \mathcal{U} in the *s*-th session, and forwards a message *m* to another user \mathcal{V} . Besides, the attacker has the permission to block the exchanged message *m* between \mathcal{U} and \mathcal{V} .

Query(\mathcal{U}, m_1, m_2): This query models the adversary's ability to investigate a user. For this, \mathcal{A} sends m_1 to \mathcal{U} and receives m_2 from \mathcal{U} .

Corrupt(\mathcal{U}, K): In this query, the attacker \mathcal{A} has the permission to access secret information K stored in the user \mathcal{U} 's memory.

Test($\mathcal{U}_0, \mathcal{U}_1, s$): This query is the only query that does not correspond to any of \mathcal{A} 's abilities or any real-world event. This query allows to define the indistinguishability-based notion of untraceable privacy.

If the party has accepted and is being asked a Test query, then depending on a randomly chosen bit $b \in \{0, 1\}$, \mathcal{A} is given \mathcal{U}_b from the set $\{\mathcal{U}_0, \mathcal{U}_1\}$. Informally, \mathcal{A} succeeds if it can guess the bit b. In order for the notion to be meaningful, a Test session must be fresh in the sense of Definition 3.

Definition 2 (Partnership and Session Completion). An initiator instance i and a responder instance r are partners if, and

only if, both have output Accept(i) and Accept(r), respectively, signifying the completion of the protocol session.

Definition 3 (Freshness). A party instance is fresh at the end of execution if, and only if (1) it has output Accept with or without a partner instance and (2) both the instance and its partner instance (if such a partner exists) have not been sent a Corrupt query.

Definition 4 (Indistinguishable Privacy (INDPriv)). It is defined using the game \mathcal{G} played between a malicious adversary \mathcal{A} and a collection of initiators and responders and RAs and CA instances. \mathcal{A} runs the game \mathcal{G} whose setting is as follows.

- Learning phase: A is able to send any Execute, Send, Query, and Corrupt queries and interact with the RA, the CA and users U₀, U₁ that are chosen randomly.
- Challenge phase: The attacker selects two users U_0 and U_1 , and forwards a Test query (U_0, U_1, s) to challenger C. After that, C randomly selects $b \in \{0, 1\}$ and the attacker determines a user $U_b \in \{U_0, U_1\}$ using Execute, Send and Query queries.
- Guess phase: The attacker \mathcal{A} finishes the game \mathcal{G} and outputs a bit $\hat{b} \in \{0,1\}$ as guess of b. The success of attacker \mathcal{A} in the game \mathcal{G} and consequently breaking the security of INDPriv is quantified via \mathcal{A} 's advantage in recognizing whether attacker \mathcal{A} received \mathcal{U}_0 or \mathcal{U}_1 , and is denoted by $Adv_{\mathcal{A}}^{INDPriv}(k)$ = $|Pr[\hat{b} = b] - 1/2|$, where k is a security parameter.

Theorem 1. The improved P-HIP satisfies indistinguishable privacy.

Proof 1. In the improved P-HIP, after a successful authentication, the user U_0 update its secret key d_{U_0} . Besides, the host identities HIP_{U_0} change in each session. Therefore, it will be difficult for an adversary to perform any traceability attack by performing the following phases:

- Learning phase: In the μ -th authentication instance, the adversary \mathcal{A} is able to send any Execute (CA, \mathcal{U}_0, μ) queries and obtains the public key $Q_{\mathcal{U}_0}^{(\mu)}$ and the host identity $HIP_{\mathcal{U}_0}^{(\mu)}$ such that $HIP_{\mathcal{U}_0}^{(\mu)} = Hash(Q_{\mathcal{U}_0}^{(\mu)})$ holds.
- Challenge phase: The adversary A selects two fresh users U₀, U₁ and forwards a Test query (U₀, U₁, µ+1) to the challenger C. Next, according to the randomly chosen bit b ∈ {0,1}, A is given a user U_b ∈ {U₀, U₁}. After that the adversary A sends a query Execute(CA, U_b, µ + 1) and obtains the public key Q^(µ+1)_{U_b} and the host identity HIP^(µ+1)_{U_b}, where HIP^(µ+1)_{U_b}=Hash(Q^(µ+1)_{U_b}).
- Guess phase: In the Learning phase the user \mathcal{U}_0 updates its secret $d_{\mathcal{U}_0}$, therefore for the two subsequent sessions μ and $\mu + 1$, the public keys $Q_{\mathcal{U}_0}^{(\mu)} = d_{\mathcal{U}_0}^{(\mu)} * G$ and $Q_{\mathcal{U}_b}^{(\mu+1)} = d_{\mathcal{U}_b}^{(\mu+1)} * G$ are calculated as follows: $d_{\mathcal{U}_0}^{(\mu)} = [(r_{\mathcal{U}_0} + f(\mu)) + k_{\mathcal{U}_0}^{(\mu)} + Hash((r_{\mathcal{U}_0} + f(\mu)) * G, t_{\mathcal{U}_0}^{(\mu)}, Q_{ca})d_{ca}] \mod n, d_{\mathcal{U}_b}^{(\mu+1)} = [(r_{\mathcal{U}_b} + f(\mu + 1)) + k_{\mathcal{U}_b}^{(\mu+1)} + Hash((r_{\mathcal{U}_b} + f(\mu + 1)) *$

 $\begin{array}{l} G,t_{\mathcal{U}_{b}}^{(\mu+1)},Q_{ca})d_{ca} \end{array} \mod n. \ \text{Note that} \ r_{\mathcal{U}_{0}}, \ k_{\mathcal{U}_{0}}^{(\mu)}, \ r_{\mathcal{U}_{b}} \\ \text{and} \ k_{\mathcal{U}_{b}}^{(\mu+1)} \ \text{are the random numbers.} \ \text{Assume that the} \\ \text{hash function Hash is truly random, mapping each} \\ \text{data item independently and uniformly to the range} \\ \{0,1\}^r, \ \text{that is,} \ Pr[Hash(x) = Hash(x')] = \frac{1}{2^r} \\ \text{where} \ x \neq x'. \ \text{Since} \ t_{\mathcal{U}_{0}}^{(\mu)} \neq t_{\mathcal{U}_{b}}^{(\mu+1)}, \ \text{therefore} \ d_{\mathcal{U}_{b}}^{(\mu+1)} \\ = \ d_{\mathcal{U}_{b}}^{(\mu+1)} \ \text{with the probability less than} \ \frac{1}{2^{r-1}}. \ \text{In} \\ \text{other word,} \ Q_{\mathcal{U}_{0}}^{(\mu)} = \ Q_{\mathcal{U}_{b}}^{(\mu+1)} \ \text{holds with the probability less than} \ \frac{1}{2^{r-1}}. \ \text{In} \\ \text{other word,} \ R_{\mathcal{U}_{0}}^{(\mu)} = \ R_{\mathcal{U}_{b}}^{(\mu+1)} \ \text{holds with the probability less than} \ \frac{1}{2^{r-1}}. \ \text{In} \\ \text{other word,} \ R_{\mathcal{U}_{0}}^{(\mu)} = \ R_{\mathcal{U}_{b}}^{(\mu+1)} \ \text{holds with the probability less than} \ \frac{1}{2^{r-1}}. \ \text{In this context, the advantage of the adversary recognizing} \\ \mathcal{U}_{0} \ or \ \mathcal{U}_{1}, \ \text{can be denoted} \ Adv_{\mathcal{A}}^{INDPriv}(k) = |Pr[\hat{b} = b] - 1/2| < \epsilon, \ \text{where} \ \epsilon = \ \frac{1}{2^{r-1}} \ \text{is negligible when } r \ \text{is large enough.} \end{aligned}$

VII. PERFORMANCE ANALYSIS AND COMPARISON

In this section, based on the improved scheme in Section V, we compare it with other similar solutions in the literature in terms of the desired security properties, computation cost and communication cost.

A. Performance Comparison

A comparison of the security properties among the improved scheme with other implicit certificate schemes [3, 4, 13] is given in Table II. The improved scheme in Section V is secure against the forger and credential misbinding attacks. The signature algorithm's input (see step 24 Fig. 3 and 5) includes both $(V_u^{(l)}, t_u^{(l)})$ and the signer's public key Q_{ca} . In the P-HIP scenario, enforcing this technique when signing publickey authentication data can avoid forgery attacks that builds upon the properties of butterfly keys. Under the attack model in Definition and Ouafi and Phan's privacy model, the improved scheme provides the rigorous security proof in Section IV-C and VI-A and the formal privacy analysis in Section VI-B, respectively. In addition, the improved scheme achieves the revocation verification of a public key by performing one NOWA operation in Section IV-B2. However, the schemes [3, 4, 13] focused on the informal analysis of user privacy, and did not consider the revocation of unexpired implicit certificates. Note that the formal security proof did not provided in [3].

TABLE II. PERFORMANCE COMPARISON BASED ON SECURITY PROPERTIES WITH RESPECT TO IMPLICIT CERTIFICATE SCHEMES

Scheme	SP1	SP2	SP3	SP4	SP5
ECQV [13]	No	formal	informal	No	-
SIMPL [4]	Yes	formal	informal	No	SCMS
P-HIP [3]	No	informal	informal	No	HIP
SEIC	Yes	formal	No	Yes	HIP
improved P-HIP	Yes	formal	formal	Yes	SCMS, HIP
SP1: preventing the credential misbinding attacks and a forgery attack					
SP2: security proof; SP3: user privacy proof;					
SP4:credential revocation; SP5: Compatibility					

B. Effectiveness Analysis

We evaluate the effectiveness of the improved scheme in terms of the computation and communication costs.

1) Experimental Results: To show the effectiveness of the improved scheme with respect to the existing implicit certificate schemes, we conduct simulations of the cryptographic operations used by various schemes on an Intel(R) Core(TM) i7-8550U CPU@1.80 GHz laptop computer with 8.00 GB memory and Windows10 using JDK1.8 (operating as the initiator or the responder as per the scheme). The simulations used the JPBC library jpbc-2.0.0 [16] to evaluate the execution time of different cryptographic operations.

We create an ECC self-signed X.509 certificates using the type A pairings on the curve $y^2 = x^3 + x$ over the finite field \mathbb{F}_q . SHA-256 is chosen as the cryptographic hash function Hash. In addition, we select SHA-512 for hashing h in NOWA H with a 128 bit output, where $N = 2^4$ is an upper bound to the number of accumulated items. When > 2⁴, we do this by selecting $\eta = \lfloor N/(2^4) \rfloor$ different NSHA-512 as Remark 1 in [17]. For the function Hash and the message authentication code (MAC), the SHA-256 is chosen as suggested. Furthermore, the leftmost 128 bits in the output of $Hash(Q_u)$ is taken as a HIT corresponding public key Q_u . With the above parameter settings, we consider the average value of over 100 trials for an operation $o \in \{Hash, H, a(Point addition), m(Point multiplication), e($ AES encryption), d(AES decryption)}. The results are as follows: $T_{Hash} = 1.2828$ milliseconds(ms), $T_H = 53.8039$ (ms), $T_a = 1.3418$ (ms), $T_m = 96.9339$ (ms), $T_e = 13.1607$ (ms), and $T_d = 3.7243$ (ms). In particular, the average time performing an addition or a multiplication of two numbers is 0.6626ms or 0.7615ms, which is negligible compared to other operations.

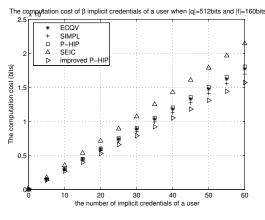
2) Implicit Certificate Issuance:

a) Computation Cost: Computation costs are the principal constraint for IoT users/devices, and we show a reduction in required computation in the improved P-HIP as compared to the existing schemes. Table III shows the computation cost of a user in different schemes. The improved P-HIP is similar to the approach discussed in [4], the key difference is that instead of 63 point addition, $h * Q_{ca}$ is computed by using 42 point addition. In both schemes, the user generates the request $(R_u = r_u * G, f)$, and then obtains an implicit certificate the β by computing $\alpha_u^{(l)}$, $d_u^{(l)} * G$ and $h_u^{(l)} * Q_{ca}$. It means that in the improved P-HIP, the computation cost of the user is $\beta(2T_m + 44T_a + T_d + 3T_{Hash}) + T_m$. In addition, the verifier performs only one H operation to check whether the unexpired implicit certificates is unrevoked. From Fig. 8 (a), it is evident that the computation cost of a user increases with the number of implicit certificate, but it grows relatively slowly in the improved scheme. In particular, the improved P-HIP makes a user has the smallest computation cost.

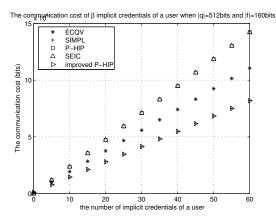
TABLE III. THE COST COMPARISON OF DIFFERENT SCHEMES IN THE IMPLICIT CERTIFICATE ISSUANCE PHASE

Scheme	Computation cost	Communication cost
ECQV[13]	$\beta(3T_m+T_a+T_{Hash})+T_m$	$\geq \beta(2 q + 800) + 2 q + f $
SIMPL[4]	$\beta(2T_m + 64T_a + T_{Hash}) + T_m$	$\geq \beta(2 q + 320) + 2 q + f $
P-HIP [3]	$\beta(3T_m+2T_a+T_d+2T_{Hash})$	$\beta(4 q + 320)$
SEIC	$\beta(3T_m + 44T_a + T_d + 3T_{Hash})$	$\beta(4 q + 320)$
Improved P-HIP	$\beta(2T_m + 44T_a + T_d + 3T_{Hash}) + T_m$	$\beta(2 q + 320) + 2 q + f $

b) Communication Cost: The advantage of the improved scheme is that the communication cost is low for IoT users/devices in the implicit certificate issuance. The communication cost comparison of these schemes [3, 4, 13] is



(a) The Computation Cost of β Implicit Certificates of a User



(b) the Communication Cost of β Implicit Certificates of a User

Fig. 8. The Computation and Communication Costs of β Implicit Certificates of a User in the Improved P-HIP

shown in Table III. To give a detailed quantitative analysis, we create a ECC self-signed X.509 certificates using the OpenSSL library [2], and choose n = 160 bits and q = 512 bits. The sizes of an identity and a time-stamp are recommended to be 20 bytes [14]. In the improved P-HIP, the communication cost at the user is as follows: The size of β responses from the CA $(c_u^{(l)}, Mac_u^{(l)})$ are $\beta(2|q|+n+320)$ bits, and the size of a request is $|R_u|+|f|=2|q|+f$ bits. The total communication cost of a user is $(2\beta+2)|q|+320\beta+|f|$ bits. We notice that the size of meta in [4, 13] is not less than 160 bits since meta contains at least a time-stamp. The ECDSA-based signature outputs at least two numbers in \mathbb{F}_q . The length of $sig_u^{(l)}$ in ECQV[13] is 2|q|. However, the size of $|sig_u^{(l)}|$ is |q| since $sig_u^{(l)}$ is a number in \mathbb{Z}_n^* . Fig. 8 (a) and (b) shows that the improved scheme makes a user have both the smallest computation cost.

3) Mutual Authentication: Implicit Credential Validation: We also evaluate the benefits of the improved P-HIP when users perform mutual authentication. The gains in this case originate from the following observations.

In Section V-B2), the cost of validating a public key and its HIT is T_{H} + \hat{T}_{m} + T_{a} +2 T_{Hash} , where $h_{u}^{(l)} * Q_{ca}$ can be

accelerated at cost $\hat{T}_m = 42T_a < T_m$. In addition, the costs for keying material generation and keying material validation (see Algorithm 2 and 3 in Fig. 6) are $2T_m + T_a + T_{Hash}$) and $T_m + T_a + T_{Hash}$, respectively. However, the generation/validation of a MAC requires one hash operation. Therefore, the total computational cost of an initiator or a responder is $T_H + 3T_m + 40T_a + 6 T_{Hash} \approx 411.3416$ ms.

The improved HIP has stronger capabilities (such as public key revocation verification) than P-HIP [3], with an approximate computational cost and the same communication cost. In P-HIP, an initiator or a responder takes the total computational cost to be $4T_m + 3T_a + 6 T_{Hash} \approx 399.4578$ ms. This value is close to the computational cost of the user in the improved P-HIP. On the other hand, the time for the device to perform a public key revocation verification operation is 53.8039(ms). Since A_{\perp} is sent to all users in advance, both schemes have the same communication cost. The result gives a glimpse of SEIC's potential to speed up both signature verification and public-key authentication in HIP environments.

VIII. CONCLUSION

In this article, we propose SEIC that can improve the security of the P-HIP and the efficiency of EC point multiplications for IoT devices. For fix-point multiplication, the proposed method is about 1.5 times faster than the method in SIMPL scheme. At the same time, by making use of the butterfly key expansion process, we constructs an improved P-HIP by reducing the amount of data exchanged and the number of operations performed by user. Our evaluation shows that the improved P-HIP helps to achieve all the important security properties and ensures the user privacy with reasonable computation cost. However, one limitation is that for the solution to become a reality, the revocation verification information A_{\perp} must be updated timely and sent to all users in advance, which can be costly. A potential future direction of this research is how to effectively implement the update and release for A_{\perp} . Note that the proposed scheme has minimized the revocation verification information because A_{\sqcup} is just a \mathbb{Z}_p symbol. Hence, for a IoT network with a small number of users, the update of A_{\sqcup} can be effectively implemented. How to achieve the update of A_{\sqcup} for all users in the large and medium-sized IoT networks is still a challenge problem.

ACKNOWLEDGMENT

This work is supported in part by National Key Research and Development Plan of China under Grants 2018YFB1003701, and in part by the 22nd batch of Teaching Reform Research Project of Jinan University under Grant 55611518.

REFERENCES

- X. Shi, S. Shi, M. Wang, J. Kaunisto, C. Qian, On-device IoT Certificate Revocation Checking with Small Memory and Low Latency. CCS 2021: 1118-1134.
- [2] J. Viega, M. Messier, P. Chandra, Network security with OpenSSL: Cryptography for secure communications, Sebastopol, CA, USA, O'Reilly Media, 2002.
- [3] M. M. Hossain, R. Hasan. P-HIP: A lightweight and privacy-aware host identity protocol for Internet of Things. IEEE Internet Things J. 8(1): 555-571 (2021)

- [4] P. S. L. M. Barreto, M. A. Simplício Jr., J. E. Ricardini, H. K. Patil, Schnorr-based implicit certification: Improving the security and efficiency of vehicular communications, IEEE Trans. Computers 70(3): 393-399 (2021).
- [5] C.G. Günther, An identity-based key-exchange protocol, in: Advances in Cryptology-Eurocrypt'89, 1989, pp. 29-37.
- [6] M. Girault, Self-certified public keys, In: Advances in Cryptology-Eurocrypt'91, 1991, pp. 490-497.
- [7] D. Brown, R. Gallant, S. Vanstone, Provably secure implicit certificate schemes, in Proc. 5th Int. Conf. Financial Cryptography, 2002, pp. 156-165.
- [8] M. Campagna, Sec 4: Elliptic curve qu-vanstone implicit certificate scheme (ECQV), Certicom Res., vol. 4, p. 32, 2013.
- [9] P. Nikander, A. Gurtov, T. R. Henderson, Host identity protocol (HIP): connectivity, mobility, multi-homing, security, and privacy over IPv4 and IPv6 networks, IEEE Commun. Surv. Tutorials 12(2): 186-204 (2010)
- [10] G. Montenegro, N. Kushalnagar, J. Hui, D. Culler, Transmission of IPV6 packets over IEEE 802.15.4 networks, IETF, RFC 4944, 2007.
- [11] K. Nyberg, Fast accumulated hashing, in: Proc. 3rd Int. Workshop Fast Softw. Encryption, 1996, pp. 83-87.
- [12] Zolertia, Z1 Mote IoT Device, 2016. [Online]. Available: http://zolertia.sourceforge.net/
- [13] B. Brecht, D. Therriault, A.Weimerskirch, W. Whyte, V. Kumar, T. Hehn, R. Goudy, A security credential management system for V2X communications, IEEE Trans. Intell. Transp. Syst. 19(12): 3850-3871 (2018)
- [14] NIST, FIPS 186-4: Digital Signature Standard (DSS), National Institute of Standards and Technology, Jul. 2013. [Online]. Available: http://nvlpubs. nist.gov/nistpubs/FIPS/NIST.FIPS.186-4.pdf.
- [15] P. Gope, B. Sikdar, Lightweight and privacy-friendly spatial data aggregation for secure power supply and demand management in smart grids, IEEE Trans. Inf. Forensics Secur. 14(6): 1554-1566 (2019).
- [16] PBC library, accessed: Apr. 16, 2017. [Online]. Available: http://crypto.standford.edu/pbc/.
- [17] L. Lu, J.Lu, A lightweight verifiable secret sharing in Internet of Things, IJACSA 13(5):1028-1035 (2022).

APPENDIX

Lemma 1. Assuming (1) ECDLP is hard for \mathcal{G} and (2) Hash is a random oracle, the Schnorr signature scheme DS in Fig. *3* is secure against adaptive chosen-message attacks.

Proof 2. Let $Adv_{DS,\mathcal{A}}^{cma}(\kappa)$ be the probability that \mathcal{A} breaks the above Schnorr signature scheme DS and achieve a forgery. Assume that $Adv_{DS,\mathcal{A}}^{cma}(\kappa)$ is nonnegligible. We will construct an algorithm \mathcal{B} which can solve the ECDLP in \mathcal{G} .

Let G be a generator of G. Given a point $Q_{ca}=d_{ca}*G \in <$ G > as a challenge to \mathcal{B} , it aims to output such a value $d_{ca} \in Z_a^*$. The hash function Hash behaves as a random oracle.

 \mathcal{B} starts \mathcal{A} on input 1^{κ} . Let $T_1(\kappa)$ denote the bound of the number of CAs. \mathcal{B} picks at random $a \ i \in \{1, \dots, T_1(\kappa)\},\$ guessing that A will succeed against the entity i. B runs $\mathcal{K}(pas)$ to generate for each entity its private/public pair, except i. i is given a public key Q_{ca} , while the corresponding private key d_{ca} is unknown to \mathcal{B} . A *i*'s signature on a message can be generated by querying the signing oracle $S(d_{ca}, \cdot)$.

 \mathcal{B} can simulate the entity *i* to respond messages to via the following oracles:

Hash Queries: At any time, \mathcal{A} can query Hash. \mathcal{B} maintains a list H_{list} of tuples (R, V, t, k, Q_{ca}) which is initially empty, and a query counter μ which is initially set to 0. A provides a new pair (R, V, t, Q_{ca}) for hash query by first choosing a message R and then computing V = R + k * G, where k is a random number in Z_n^* . Upon a hash query (R, V, t, Q_{ca}) for which there exists a record (R, V, t, Q_{ca}, h) in H_{list} , \mathcal{B} return h to \mathcal{A} ; otherwise, \mathcal{B} uniformly chooses a random number $h \in Z_n^*$ as the value of $H(V, t, Q_{ca})$, places (R, V, t, Q_{ca}, h) into H_{list} , and returns h to A.

Signature Queries: Proceeding adaptively, the adversary B answers \mathcal{A} 's queries for signing oracle $\mathcal{S}(d_{ca}, \cdot)$. When \mathcal{A} provides a query message R, \mathcal{B} works as follows:

- (1)Randomly choose two numbers $u, v \in Z_q^*$, and compute $V = R + u * G + (-v * Q_{ca});$ Set s = u, $H(V, t, Q_{ca}) = v$, and place
- (2) (R, V, t, Q_{ca}, v) into H_{list} ;
- (3)Returns (v, s) as a signature on message R to A.

After A makes H-hash query on (R, V, t, Q_{ca}) to get v = $H(V, t, Q_{ca})$, it can verify that (V, s) satisfies R + s * G =V + v * Q. Therefore, (V, s) is a valid signature on message R with respect to j's public key Q_{ca} . Since V and s follows the uniform distribution, and Hash behaves as a random oracle, A cannot distinguish between \mathcal{B} 's response and the real life.

Output: Eventually, suppose \mathcal{A} returns a forgery (R^*, V^*, t^*, s^*) , where (V^*, t^*, s^*) is a valid forgery distinct from any previously given signature on message R^* with respect to the public key Q_{ca} .

According to the above proof, A can find a valid signature with non-negligible probability $Adv_{DS,\mathcal{A}}^{cma}(\kappa)$. Then, by using the forming lemma, A can outputs a new forgery (V^*, t^*, \hat{s}^*) on the same message R^* and a different oracle $Hash(\cdot)$, with non-negligible probability, such that $Hash(V^*, t^*, Q_{ca}^*) \neq$ $Hash(V^*, t^*, Q_{ca}^*)$ and $s^* \neq \hat{s}^*$. From this, we get

$$\begin{aligned} s^* &= k + d_{ca}Hash(V^*, t^*, Q^*_{ca}) \bmod n \\ \hat{s}^* &= k + d_{ca}Hash(V^*, t^*, Q^*_{ca}) \bmod n \end{aligned}$$

Thus, \mathcal{B} can solve out the private key

$$d_{ca} = \frac{s^* - \hat{s}^*}{Hash(V^*, t^*, Q_{ca}^*) - H\hat{a}sh(V^*, t^*, Q_{ca}^*)} \mod n \quad (2)$$

which is just \mathcal{B} 's challenge d_{ca} . The choices of *i* in algorithm \mathcal{B} imply that with probability at least $\frac{1}{T_1(\kappa)}$ he can 'hit' the correct value of \mathcal{A} . Thus, $Adv_{\mathcal{G},\mathcal{B}}^{ecdl}(\kappa) \geq \frac{Adv_{DS,\mathcal{A}}^{cma}(k)}{T_1(\kappa)}$, where $Adv_{\mathcal{G},\mathcal{B}}^{ecdl}(\kappa) = Pr[pas \leftarrow Gen(1^{\kappa}); Q_{ca} \leftarrow \mathcal{G}; d_{ca} \leftarrow \mathcal{B}(pas, Q_{ca}): d_{ca} * G = Q_{ca}]$. Since the ECDLP is assumed to be hard in \mathcal{G} , then $Adv_{\mathcal{G},\mathcal{B}}^{ecdl}(\kappa)$ must be negligible. This contradicts the assumption that $Adv_{\mathcal{G},\mathcal{B}}^{ema}(\kappa)$. contradicts the assumption that $Adv_{DS,A}^{cma}(\kappa)$ is nonnegligible. Thus, we conclude that $Adv_{DS,A}^{cma}(\kappa)$ is negligible for all adversaries Aadversaries A.

Theorem 2. Assuming (1) ECDLP is hard for \mathcal{G} and (2) Hash is a random oracle, there is no adversary A that is successful against the proposed scheme SEIC.

Theorem 3. Assuming (1) ECDLP is hard for \mathcal{G} and (2) Hash is a random oracle, there is no adversary A that is successful against the proposed scheme SEIC.

Proof 3. Using Lemma 1, the proof can be obtained similar to the proof of Theorem 2 in [7]. So, we shall omit this proof.